Complex Unit Roots and Business Cycles: Are They Real?

Herman J. Bierens
Pennsylvania State University, USA, and Tilburg University
September 28, 1999

Abstract

In this paper the asymptotic properties of ARMA processes with complex-conjugate unit roots in the AR lag polynomial are studied. These processes behave quite dixerently from regular unit root processes (with a single root equal to 1). In particular, the asymptotic properties of a standardized version of the periodogram for such processes are analyzed, and a nonparametric test of the complex unit root hypothesis against the stationarity hypothesis is derived. This test is applied to the annual change of the monthly number of unemployed in the US, in order to see whether this time series has complex unit roots in the business cycle frequencies.

1 Introduction

The current literature on non-seasonal unit root processes focuses almost entirely on the case of real unit roots (all equal to 1). A notable exception is the recent work by Gregoir (1999a,b,c). In the ...rst two papers, Gregoir studies covariance stationary vector moving average (VMA) processes where the determinant of the lag polynomial matrix involved has multiple real and/or complex unit roots. In the third paper, Gregoir derives a parametric test for a pair of complex conjugate unit roots in an AR(2) process with white noise errors. In this paper, however, we will take a di¤erent route.

As is well known, AR processes with roots on the complex unit circle are non-stationary, and are actually more interesting than AR processes with a real valued unit root, because these processes display a persistent cyclical behavior. Thus, if there exist persistent business cycles, it seems that the data generating process involved is more compatible with an AR(MA) process with complex conjugate unit roots than with a real unit root and/or roots outside the complex unit circle.

In this paper we analyze the asymptotic properties of a standardized version of the periodogram for ARMA processes with complex unit roots in the AR lag polynomial, and derive a nonparametric test of the complex unit root hypothesis against the stationarity hypothesis. This test will be applied to US unemployment time series data¹ in order to see whether this series has complex unit roots in the business cycle frequencies.

2 AR(2) Processes with Complex Unit Roots

2.1 Introduction

Consider the AR(2) process

$$y_t = 2\cos(A)y_{t_i \ 1} \ y_{t_i \ 2} + {}^1 + u_t;$$
 (1)

where u_t is i.i.d. $(0; \%^2)$ with $E j u_t j^{2+\pm} < 1$ for some $\pm > 0$; 1 is a constant, and A = (0; %). Throughout this paper we assume that y_t is observable for t = 1; ...; n: The AR lag polynomial $(L) = 1; 2\cos(A)L + L^2$ can be written as $(L) = (1; \exp(iA)L)(1; \exp(iA)L)$, hence (L) has two roots on the complex unit circle, $\exp(iA) = \cos(A) + i\sin(A)$; and its complex conjugate $\exp(iA) = \cos(A) + i\sin(A)$; provided that $\sin(A) = 0$. The latter condition will be assumed throughout the paper, because otherwise either $\cos(A) = 1$; which implies that y_t is A = 1; which implies that A = 1; which implie

Note that (1) generates a persistent cycle of 2%=Å periods. If Å 2 (%; 2%); the cycle length is less than two periods. Such short cycles are unlikely to occur in macroeconomic time series, and if they occur, they are di¢cult, if not impossible, to distinguish from random variation. This is the reason for only considering the case Å 2 (0; %):

¹The empirical application involved has been conducted with the author's free software package EasyReg (Version 1.28), which is downloadable from web page:

http://econ.la.psu.edu/~hbierens/EASYREG.HTM

The monthly unemployment time series involved is included in the EasyReg database.

As is well known, the general solution of the di¤erence equation (1) is a linear combination of a particular solution, which can be obtained by backwards substitution, and the solution of the homogenous equation $z_t = 2\cos(\acute{A})z_{t_i \ 1 \ i} \ z_{t_i \ 2}$: As has been shown by Gregoir (1999a,b,c), using the operator

$$S_t(A)u_t = X sin(A(t+1_i j))u_j$$
 (2)

for t 1; the general solution is of the form:

LEMMA 1: Under data generating process (1), $y_t = S_t(A)u_t + d_t$; where and d_t is a deterministic process of the form

$$d_t = a\cos(At) + b\sin(At); \tag{3}$$

with a and b real valued time invariant random variables depending on initial conditions.

It is a standard calculus exercise to show that

$$\begin{split} S_t(\acute{A})u_t &= sin\left(\acute{A}(t+1)\right) \sum_{j=1}^{y} cos\left(\acute{A}j\right)u_{j-j} \cos\left(\acute{A}(t+1)\right) \sum_{j=1}^{y} sin\left(\acute{A}j\right)u_{j-j} \\ &= \left(cos\left(\acute{A}t\right); sin\left(\acute{A}t\right)\right) \sum_{j=1}^{y} cos\left(\acute{A}j\right) \sum_{j=1}^{y} sin\left(\acute{A}j\right) \\ &\in \left[\stackrel{\bullet}{P}_t \right]_{j=1}^{y} u_{j-j} sin\left(\acute{A}j\right) \\ &\in \left[\stackrel{\bullet}{P}_t \right]_{j=1}^{y} u_{j-j} cos\left(\acute{A}j\right) \\ &: \end{split}$$

Moreover, it follows from the easy equalities

$$\mathbf{X}_{j=1} \sin(2\mathbf{A}j) = \frac{\cos(\mathbf{A})}{2\sin(\mathbf{A})} (1_{j} \cos(2\mathbf{A}(t+1)))_{j} \frac{1}{2} \sin(2\mathbf{A}(t+1))$$
(4)

$$\mathbf{X}_{j=1} \cos(2\mathbf{A}j) = \frac{\cos(\mathbf{A})}{2\sin(\mathbf{A})} \sin(2\mathbf{A}(t+1))_{j} \frac{1}{2} (1 + \cos(2\mathbf{A}(t+1)))$$
 (5)

that for A 2 (0; 1/4);

$$\frac{1}{n} \sum_{j=1}^{\mathbf{X}} (\cos(Aj))^2 = \frac{1}{2} + \frac{1}{2n} \sum_{j=1}^{\mathbf{X}} \cos(2Aj) = \frac{1}{2} + O(1=n)$$

$$\frac{1}{n} \frac{X}{j=1} (\sin(Aj))^{2} = \frac{1}{2} i \frac{1}{2n} \frac{X}{j=1} \cos(2Aj) = \frac{1}{2} + O(1=n);$$

$$\frac{1}{n} \frac{X}{j=1} \sin(Aj) \cos(Aj) = \frac{1}{2n} \frac{X}{j=1} \sin(2Aj) = O(1=n);$$

Therefore, denoting²

$$W_{1;n}^{\pi}(x) = i \frac{P_{\overline{2}}}{\sqrt[3]{p}} \sum_{j=1}^{m} u_{j} \sin(Aj); W_{2;n}^{\pi}(x) = \frac{P_{\overline{2}}}{\sqrt[3]{p}} \sum_{j=1}^{m-1} u_{j} \cos(Aj); \quad (6)$$

for x 2 [0;1]; it follows from Herrndorf's (1984) functional central limit theorem for ®-mixing processes that jointly³

$$W_{1:n}^{\pi}$$
) W_1 and $W_{2:n}^{\pi}$) W_2 ;

where W_1 and W_2 are independent standard Wiener processes. See Billingsley (1968). The same applies to

$$\frac{\mu}{W_{1;n}(x)} = \frac{\mu}{\cos(A)} \frac{\sin(A)}{\sin(A)} \frac{\Pi \mu}{W_{1;n}^{\pi}(x)} = \frac{\Pi}{\sin(A)} \frac{\sin(A)}{\cos(A)} \frac{\Pi \mu}{W_{1;n}^{\pi}(x)} = \frac{\Pi}{\sin(A)} \frac{\Pi}{\sin(A)} \frac{\Pi}{\sin(A)} = \frac{\Pi}{\sin(A)} \frac{\Pi}{\sin(A)} \frac{\Pi}{\sin(A)} = \frac{\Pi}{\sin(A)}$$

because the matrix involved is orthogonal. Consequently, we have

LEMMA 2: Under data-generating process (1),

$$y_{t} = \frac{p_{\overline{n}}}{n} = \frac{\sqrt[3]{4}}{\sin(A)} \frac{p_{\overline{2}}}{2} (\cos(At)W_{1;n}(t=n) + \sin(At)W_{2;n}(t=n))$$
(8)
+ O_n(1= $\frac{p_{\overline{n}}}{n}$);

where

$$\mu_{W_{1;n}} \P \qquad \mu_{W_1} \P \\
 \qquad W_{2;n}$$

on [0; 1];with W_1 and W_2 independent standard Wiener processes. Moreover, the $O_p(1=\frac{p}{n})$ remainder term is uniform in t=1;:::;n:

Thoughout this paper we adopt the convention that for t < 1 the sum $\int_{i=1}^{t} is$ zero.

³Following Billingsley (1968), throughtout this paper the double arrow j indicates weak convergence of random functions, or convergence in distribution in the case of random variables. The single arrow! indicates convergence in probability, unless otherwise stated.

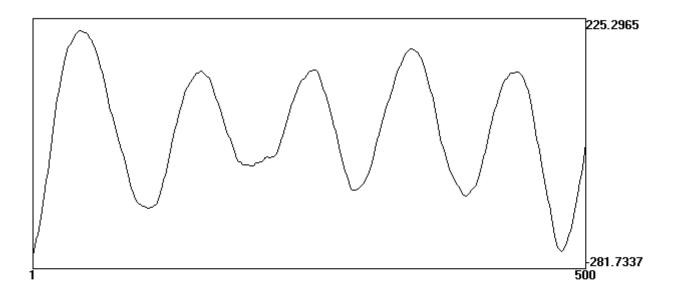


Figure 1: AR(2) process with complex unit roots and a cycle of 100 periods

2.2 Relaxing the i.i.d. error assumption

The assumption that the errors u_t in (1) are i.i.d. is not essential. We may replace it by:

ASSUMPTION 1: Let (1) hold, with u_t & zero-mean stationary ARMA process: $u_t = \hat{\ }(L)^*_t$; where i_t is i.i.d. (0; 1); i_t $i_$

roots of $\mu_2(L)$ outside the complex unit circle, and $\mu_1(e^{i\hat{A}})$ $\mbox{\bf 6}$ 0. 4

Then we can write

$$u_{t} = (e^{iA})''_{t} + e^{iA}_{i} L^{(L)}_{i} (e^{iA})''_{t}$$

$$= (e^{iA})''_{t} + e^{iA}_{i} W_{t,i} W_{t,i,1};$$
(9)

where

$$w_t = \frac{(L)_i (e^{iA})}{e^{iA}_i L} = \frac{L}{L}$$

say. Since %(L) is a rational lag polynomial: $\%(L) = \%_1(L) = \mu_2(L)$; where $\%_1(L)$ is a ...nite-order lag polynomial, it follows that w_t is a (complex-valued) stationary process.

Next, observe from (9) that

and consequently

where the $O_p(1)$ term is due to the stationarity of w_t : Thus

⁴Since $\mu_1(L)$ is real valued, all complex-valued roots come in conjugate pairs. Hence $\mu_1(e^{i\hat{A}}) \in 0$ implies $\mu_1(e^{i\hat{A}}) \in 0$; and vice versa.

LEMMA 3: Let Assumption 1 hold. Rede...ne ¾ as

$$\frac{3}{4} = (e^{iA})^{-};$$
 (10)

and rede...ne $W_{1;n}$ and $W_{1;n}$ as

$$\frac{\mu}{W_{1;n}(x)} = \frac{1}{\sqrt[3]{4}} \frac{\mu}{\lim_{i \to \infty} (e^{i\hat{A}})} = \frac{1}{\sqrt[3]{4}} = \frac{1}{\sqrt[3$$

where

$$W_{1;n}^{\pi\pi}(x) = i \frac{P_{\overline{2}}}{n} \sum_{j=1}^{m} "_{j} \sin(Aj); W_{2;n}^{\pi\pi}(x) = \frac{P_{\overline{2}}}{n} \sum_{j=1}^{m} "_{j} \cos(Aj)$$
 (12)

Then the result of Lemma 2 goes through. Moreover, (10) is related to the spectral density

$$\pm(*) = \frac{1}{2\%} \times (\cos(*s)) \times (j + jsj)$$

$$= (13)$$

of u_t , as follows: $\pm(A) = \frac{1}{2^{1/4}}j^{(exp(iA))}j^2 = \frac{\frac{1}{4}^2}{2^{1/4}}$:

The proof of the latter is a standard exercise, and therefore left to the reader.

2.3 Filtering

The argument in the previous subsection also implies that, for example, differencing of y_t does not eliminate the cycle, because the di¤erence operator 1_i L changes ´(L) to ´_ π (L) = $(1_i$ L) ´(L); which still satis…es Assumption 1. The same applies to any other linear …Iter χ (L) with χ (e^{iÁ}) χ 0: In order to show how (8) changes if χ 1 is replaced by χ 1 (L) χ 2, denote ´ χ 3 (L) = χ 4 (L) ´(L). Then

$$\begin{array}{lll} f_{\pi}(e^{i\hat{A}}) & = & \text{Re} \stackrel{\textbf{i}}{f}_{\pi}(e^{i\hat{A}}) & + \text{i} \text{Im} \stackrel{\textbf{i}}{f}_{\pi}(e^{i\hat{A}}) & \\ & = & \text{Re} \stackrel{\textbf{i}}{i}_{\zeta}(e^{i\hat{A}}) & \text{Re} \stackrel{\textbf{i}}{f}_{\zeta}(e^{i\hat{A}}) & \text{Im} \stackrel{\textbf{i}}{i}_{\zeta}(e^{i\hat{A}}) & \text{Im} \stackrel{\textbf{i}}{f}_{\zeta}(e^{i\hat{A}}) & \\ & & + \text{i} \stackrel{\textbf{i}}{Re} \stackrel{\textbf{i}}{i}_{\zeta}(e^{i\hat{A}}) & \text{Im} \stackrel{\textbf{i}}{f}_{\zeta}(e^{i\hat{A}}) & + \text{Im} \stackrel{\textbf{i}}{i}_{\zeta}(e^{i\hat{A}}) & \text{Re} \stackrel{\textbf{i}}{f}_{\zeta}(e^{i\hat{A}}) & \end{array}$$

hence, denoting

$$\mathcal{M}_{\pi} = [(e^{i\hat{A}})] = [(e^{i\hat{A}})] = \mathcal{M}[(e^{i\hat{A}})] = \mathcal{M}[(e^{i\hat{A}})]$$

we have

Therefore, it follows from Lemma 3, with (L) replaced by (L)(L):

LEMMA 4: Let \downarrow (L) be a linear ...Iter satisfying \downarrow (e^{iA}) \leftarrow 0: Under Assumption 1,

umption 1,
$$\dot{\xi}(L) y_t = \stackrel{\text{ph}}{\overline{n}} = \frac{\sqrt[3]{\dot{\xi}(e^{iA})^{-3}}}{\sin(A)} \cos(At) \sqrt[4]{W}_{1;n}(t=n) + \sin(At) \sqrt[4]{W}_{2;n}(t=n) + O_p(1=\frac{p}{n});$$

where $\frac{3}{4} = \frac{1}{12} (e^{i\hat{A}})^{-1}$, and

on [0; 1]; with W_1 and W_2 the same as before.

Strictly speaking, the result in Lemma 4 also applies to the double difference ...Iter $_{\dot{c}}(L) = (1_{\dot{i}} \ L)^2 = 1_{\dot{i}} \ 2L + L^2 = \mathbb{C}^2$: However, in practice this ...Iter would wipe out a complex unit root in $\mathbb{C}^2 y_t$ if the complex unit root involved corresponds to a business cycle frequency. For example, the AR(2) lag polynomial of the process y_t displayed in Figure 1 is $1_{\dot{i}}$ 1:9960534L + L^2 , which is numerically too close to $1_{\dot{i}}$ 2L + L^2 to be distinguishable, hence the AR and MA lag polynomials of the resulting ARMA(2; 2) process $\mathbb{C}^2 y_t$ will approximately cancel out, causing $\mathbb{C}^2 y_t$ to look like a white noise process.

3 Frequency Analysis

The periodogram $\mathcal{V}_n(x)$; say, of a time series y_t is de...ned by

$$\frac{2\tilde{\mathbf{A}}}{N_n(\tilde{\mathbf{a}})} = \frac{2\tilde{\mathbf{A}}}{n} \mathbf{X} \mathbf{X} \mathbf{Y} \cos(\tilde{\mathbf{a}}t) + \sum_{t=1}^{n} y_t \sin(\tilde{\mathbf{a}}t) \mathbf{5}$$

for $\gg 2$ (0; %) and odd n: See Fuller (1976, Chapter 7). If y_t is a stationary linear process, say:

 $y_t = {}^1 + {}^{\prime}(L)^{"}_t$; where ${}^{\prime}(L)$ and ${}^{"}_t$ are the same as in Assumption 1, (14) then for ...xed Á 2 (0; ¼);

$$\frac{1}{2} \ln(\hat{A}) = 2\frac{1}{4} \pm (\hat{A}) \hat{A}_{2}^{2};$$
 (15)

where $\pm(\acute{A})$ is the spectral density of y_t . See (13) and Fuller (1976, Theorem 7.1.2, p. 280). As is not hard to verify, this result is due to the fact that under the stationarity hypothesis (14), $\frac{1}{2}$ ($\frac{1}{2}$) $e^{i\acute{A}} = e^{i\acute{A}} = e^{i\acute{A$

it follows that under the stationarity hypothesis,

$$\mathbf{b}(\mathbf{w}) = \frac{\frac{1}{2} \mathbf{h}_{y}^{2}}{\mathbf{b}_{y}^{2}} \cdot \frac{\mathbf{e}^{i} \mathbf{h}_{z}^{\mathbf{c}_{-2}}}{\text{var}(y_{t})} \mathbf{i}_{w_{1;w}}(1)^{2} + w_{2;w}(1)^{2}$$

$$\cdot w_{1;w}(1)^{2} + w_{2;w}(1)^{2}; \qquad (16)$$

where

$$b_y^2 = \frac{1}{n_i \cdot 1} \frac{x}{t_{t=1}} (y_t \cdot y)^2$$

is the sample variance, with y the sample mean.

The main idea in this paper is to use the standardized periodogram b(*) as the basis for a nonparametric test of the complex unit root hypothesis against the stationarity hypothesis, because in the complex unit root case the properties of b(*) are quite dimerent from the stationary case. This is illustrated in Figures 2 and 3. Figure 2 displays the periodogram of the complex unit root process plotted in Figure 1. Figure 3 displays the periodogram of the stationary Gaussian AR(2) process $y_t = 1:411423y_{t_i-1}:5y_{t_i-2}+u_t;$ t = 1; ...; 500; where the u_t 's are i.i.d. N(0; 1). The lag polynomial of this AR(2) process has complex roots outside the unit circle, corresponding to a (vanishing) cycle of 100 periods.




Figure 2: Periodogram of the complex unit root process plotted in Figure 1

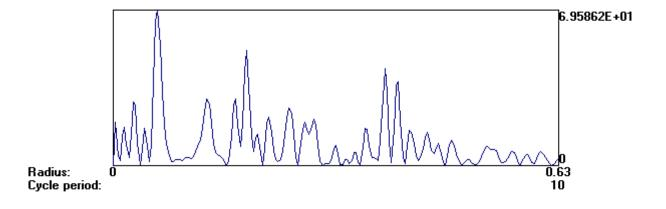


Figure 3: Periodogram of a stationary AR(2) process with complex roots and a cycle of 100 periods

We see that the two periodograms are very distinct, in shape as well as in scale. In particular, the periodogram of the stationary process has many more, and more widely spread, peaks than the periodogram of the complex unit root process, and the peaks are much lower than in the latter case.

The following lemma, which is proved in the appendix, explains the differences between these two cases.

LEMMA 5: Under Assumption 1,

$$y = \frac{1}{n} x y_t = O_p(1);$$
 (17)

and

$$\frac{1}{n^2} \sum_{t=1}^{2} y_t^2) \frac{^{3/2}}{4 \sin^2(\acute{A})} \frac{\mu Z_1}{W_1(x)^2 dx + W_2(x)^2 dx} : \qquad (18)$$

Moreover,

$$\frac{1}{n^{1}} \frac{\mathbf{X}}{\overline{n}} \overset{\mathbf{\mu}}{\underset{t=1}{\text{cos}(At)}} \overset{\text{cos}(At)}{\text{sin}(At)} \overset{\mathbf{\eta}}{)} \frac{\overset{3}{\cancel{4}}}{2^{1}} \frac{\overset{\mathbf{\tilde{A}}}{\overline{2}} \overset{\mathbf{R}_{1}}{\text{vin}(A)}} \overset{\mathbf{V}_{1}}{\underset{0}{\text{w}_{2}(x)}} \overset{\mathbf{I}}{\text{dx}}} : \qquad (19)$$

Furthermore, for ...xed » 2 (0; Á) [(Á; ¼);

$$\frac{1}{n^{\frac{1}{n}}} \underbrace{x}_{t=1}^{\frac{1}{n}} y_{t} \underbrace{cos(*t)}_{sin(*t)} = O_{p}(1 = \frac{p_{\overline{n}}}{n}):$$
 (20)

Lemma 5 implies that in the complex unit root case b(x)=n has a sharp spike at x = A(x) with height asymptotically distributed as

$$\frac{{}^{3}\mathbf{R}_{1}}{{}^{0}_{0}}\mathbf{W}_{1}(x)dx + {}^{2}_{0}\mathbf{R}_{1}^{1}\mathbf{W}_{2}(x)dx + {}^{2}_{0}\mathbf{W}_{2}(x)^{2}dx + {}^{2}_{0}\mathbf$$

and asymptotically zero elsewhere, whereas (15) implies that under the stationarity hypothesis, **b**(*) is bounded away from zero, and asymptotically

bounded from above by independent \hat{A}_2^2 random variables, pointwise in » 2 (0; 1/4):

Summarizing, we have shown:

THEOREM 1: Consider the standardized periodogram

$$\mathbf{b}(\mathbf{w}) = \frac{2}{n\mathbf{b}_{y}^{2}} (\mathbf{w}) = \frac{2}{n\mathbf{b}_{y}^{2}} (\mathbf{w}) + \sum_{t=1}^{q} \mathbf{y}_{t} \cos(\mathbf{w}t) + \sum_{t=1}^{q} \mathbf{y}_{t} \sin(\mathbf{w}t) + \sum_{t=1}^{q} \mathbf{A}_{t}^{2} \mathbf{A}_{t}^{2}$$

where b_y^2 is the sample variance. Under Assumption 1,

$$\frac{\mathbf{b}(\mathbf{w})}{n} \quad) \quad \frac{{}^{3}\mathbf{R}_{1} W_{1}(x)dx^{2} + {}^{3}\mathbf{R}_{1} W_{2}(x)dx^{2}}{{}^{3}\mathbf{R}_{1} W_{1}(x)dx^{2} + {}^{3}\mathbf{R}_{1} W_{2}(x)dx^{2}} \quad \text{if } \mathbf{w} = \mathbf{A};$$

$$\frac{\mathbf{b}(\mathbf{w})}{n} \quad = \quad O_{p} \mathbf{i} \mathbf{1} = \overset{\mathbf{p}_{-}\mathbf{c}}{n} \quad \text{if } \mathbf{w} \in \mathbf{A};$$

pointwise in » 2 (0; %); where W_1 and W_2 are independent standard Wiener processes.

Under the stationarity hypothesis (14),

$$b(*)) \frac{1}{\text{var}(y_t)} i_{W_{1;*}(1)^2 + W_{2;*}(1)^2} \cdot W_{1;*}(1)^2 + W_{2;*}(1)^2;$$

pointwise in » 2 (0; ¼); where $f(W_{1;*}; W_{2;*})$; » 2 (0; ¼)g is a collection of independent bivariate standard Wiener processes. Moreover, for » = Á; $W_{1;*} = W_1$ and $W_{2;*} = W_2$:

4 Multiple Cycles

4.1 The state space case

The periodograms of macroeconomic time series often display multiple peaks in the business cycle frequencies. If k of these peaks are due to complex unit roots, then one way of modelling the process involved is as an AR(2k) process with all the roots of the AR lag polynomial on the complex unit circle. However, as is already clear from Figure 1, the plots of such processes are

very smooth; much smoother than for most economic time series. Therefore, in ...rst instance we propose to model these time series as a state space model of aggregates of ARMA processes with di¤erent single pairs of complex-conjugate unit roots, plus a stationary ARMA process representing the noise. The AR(2k) case will be considered in the next subsection.

ASSUMPTION 2: The data-generating process is: $y_t = P_{j=0}^k y_{j;t}$; where $y_{0;t} = {}^1_0 + {}^*_0(L){}^n_{0;t}$ satis...es the conditions in (14), and for j=1;...;k; $y_{j;t} = 2\cos(\hat{A}_j)y_{j;t_1-1}$ j=1,...,k; with $0<\hat{A}_1<...<\hat{A}_k<\frac{1}{2}$. The lag polynomials $f_j(L)$ are rational: $f_j(L)=f_{1;j}(L)=f_{2;j}(L)$; with $f_{2;j}(L)$ having all its goots outside the unit circle, and the $f_{1;t}$; ...; $f_{k;t}$ or are i.i.d. $f_{2;j}$ (0; I), with $f_{2;j}$ $f_{2;$

Admittedly, the assumption that the " $_{j;t}$'s are uncorrelated across the j's is quite restrictive, but is needed in order to derive nuisance-free asymptotic null distributions of the tests we are going to propose.

The process $y_{0;t}$ will only play a role under the alternative hypothesis of stationarity, which corresponds to the case k=0:

It follows straightforwardly from Lemma 3 that under Assumption 2,

$$y_{t} = \frac{\sum_{j=1}^{n} \frac{x^{\frac{3}{4}j}}{2 \sin(A_{j})} (\cos(A_{j}t)W_{1;j;n}(t=n) + \sin(A_{j}t)W_{2;j;n}(t=n)) + O_{p}(1 = \frac{p}{n});$$

hence (17) still holds, and (18) becomes

$$\frac{1}{n^2} \sum_{t=1}^{\mathbf{X}} y_t^2) \frac{1}{4} \sum_{j=1}^{\mathbf{X}} \frac{34_j^2}{\sin^2(\hat{A}_j)} \mu Z_1 W_{1;m}(x)^2 dx + \sum_{j=1}^{2} W_{2;m}(x)^2 dx ;$$

where

$$_{j} = j_{j} (exp(iA_{j}))j;$$

and

$$(W_{1;j;n};W_{2;j;n})^{0} \) \ W_{j} = (W_{1;j};W_{2;j})^{0}$$

jointly, with W_1 ; ::; W_k independent bivariate standard Wiener processes. Note that without the assumption that the " $_{j;t}$'s are uncorrelated across the $_j$'s, the W_j 's would be dependent, but that is the only dixerence.

Except for parts (22) and (23), the following results follow straightforwardly from Lemma 5:

THEOREM 2: Let $!_j = (1 = \sqrt[p]{2}) \frac{p}{4j} = \sin(A_j)$: Under Assumption 2,

$$y_{t} = \frac{p_{m}}{n} = \underbrace{\frac{1}{m} (\cos(\hat{A}_{m}t)W_{1;m;n}(t=n) + \sin(\hat{A}_{m}t)W_{2;m;n}(t=n))}_{m=1} + O_{p} i_{1} = \underbrace{\frac{p_{m}^{*}}{n} (\cos(\hat{A}_{m}t)W_{1;m;n}(t=n) + \sin(\hat{A}_{m}t)W_{2;m;n}(t=n))}_{m=1}$$
(21)

and consequently,

$$\frac{\text{b}(\hat{A}_{j})}{n} \text{) } \tilde{A}_{k}(\hat{A}_{j}) = \frac{! \int\limits_{j}^{2} \frac{R_{1}}{0} W_{1;j}(x) dx}{P_{m=1}^{k} ! \int\limits_{m}^{2} \frac{R_{1}}{0} W_{1;m}(x)^{2} dx + \frac{R_{1}}{0} W_{2;m}(x)^{2} dx};$$

jointly for j=1;:::;k: Hence, $\max_{j=1;:::;k}$ **b** $(\acute{A}_{j})=n$) $\max_{j=1;:::;k} \tilde{A}_{k}(\acute{A}_{j})$ and $\min_{j=1;:::;k} \tilde{A}_{k}(\acute{A}_{j})=n$) $\min_{j=1;:::;k} \tilde{A}_{k}(\acute{A}_{j})$: Moreover,

$$\max_{j=1::::k} \tilde{A}_k(\hat{A}_j) \cdot B_k; \quad \min_{j=1::::k} \tilde{A}_k(\hat{A}_j) \cdot B_k; \tag{22}$$

where

$$B_{k} = \bigotimes_{m=1}^{\mathbf{K}} \frac{\mathbf{R}_{1}}{\mathbf{R}_{1}} \underbrace{W_{1;m}(x)^{2} dx + \mathbf{R}_{1}}_{0} \underbrace{W_{2;m}(x)^{2} dx}_{2} \mathbf{K}_{1} : \qquad (23)$$

Furthermore,

$$\frac{b(x)}{n} = O_p(1 = \overline{n});$$

pointwise in » 2 (0; ¼)nf \acute{A}_1 ; :::; \acute{A}_k g:

Theorem 2 suggests to test the complex unit root hypothesis:

 H_0 : Assumption 2 holds for given k and $A_1 = A_{0;1}$; ...; $A_k = A_{0;k}$; (24) by using the test statistic

$$\mathbf{b}_{k} = \max_{j=1; \dots; k} \mathbf{b}(\hat{A}_{0;j}) = n \tag{25}$$

with ® £ 100% critical values $\underline{c}_k(^{\text{\tiny \$}})$; say, based on the lowerbound B_k of the asymptotic null distribution of \underline{b}_k :

$$P(B_k \cdot \underline{c}_k(\mathbb{R})) = \mathbb{R}$$
:

In Table 1 we present the critical values $\underline{c}_k(^{\circledR})$ for k = 1; ::; 10, and $^{\circledR} = 0.05$, 0.10, which have been computed by Monte Carlo simulation.⁵

Table 1: Values of $\underline{c}_k(^{\mathbb{R}})$		
k	$^{\circ} = 0.05$	$^{\circ} = 0:10$
1	0:1403	0:2411
2	0:0667	0:1146
3	0:0441	0:0732
4	0:0313	0:0519
5	0:0249	0:0409
6	0:0210	0:0337
7	0:0177	0:0287
8	0:0154	0:0250
9	0:0137	0:0222
10	0:0120	0:0196

Given that k and $\hat{A}_{0;1}; ...; \hat{A}_{0;k}$ are speci…ed in advance, this test is consistent against the stationarity hypothesis, as well as the hypothesis that none of the given values of $\hat{A}_{0;1}; ...; \hat{A}_{0;k}$ correspond to the ones in Assumption 2. In particular, for the speci…ed frequencies $\hat{A}_{0;1}; ...; \hat{A}_{0;k}$ under the null hypothesis, we have under stationarity that for M>0, and independent \hat{A}_2^2 variates $\hat{A}_2^2(1);; \hat{A}_2^2(k);$

$$P \cap \mathbf{B}_{k} \setminus M \quad ! \quad P \max_{\substack{j=1; \dots; k \\ j=1; \dots; k}} \frac{j'(\exp(i\hat{A}_{0:j}))j}{\operatorname{var}(y_{t})} \hat{A}_{2}^{2}(j) \setminus M$$

$$\cdot \quad P \max_{\substack{j=1; \dots; k \\ j=1; \dots; k}} \hat{A}_{2}^{2}(j) \setminus M$$

$$= 1_{i} \left(1_{i} \exp(i M=2)\right)^{k};$$
(26)

 $^{^5}$ The critical values $\underline{c}_k(^\circledast); k=1; ...; 20$, have been computed by Monte Carlo simulation, on the basis of 10; 100 replications of 20 independent Gaussian random walks $z_t; \underline{t}=1, ...; n=5; 000, z_0=0;$ and the well-known convergence results (1=n) $\overset{n}{t=1}z_t=\overset{n}{t=1}$) $\overset{n}{t=1}z_t=\overset{n}{t=1}$) $\overset{n}{t=1}z_t=\overset{n$

where the last step follows from the fact that the \hat{A}_2^2 distribution is the same as the exponential distribution with expected value 2. Setting

$$^{\circ}$$
 = 1; $(1; \exp(; \overline{c}_k(^{\circ})=2))^k$, $\overline{c}_k(^{\circ}) = ; 2 \ln 1; (1; ^{\circ})^{1=k}$ (27)

4.2 The AR(2k) case

Consider the AR(2k) model with k pairs of complex conjugate unit roots:

Let $u_t = (L)_t$: It follows similarly to Lemma 1 that

$$y_t = S_t(A_k)S_t(A_{k+1})....S_t(A_1)u_t + d_t;$$

where $S_t(\acute{A})$ is de...ned by (2), for each pair $\acute{A}_1; \acute{A}_2$,

$$S_t(A_2)S_t(A_1) = X sin(A_2(t + 1_i j))S_j(A_1);$$

and d_t is a deterministic process of the type (3).

Next, let

$$C_t(A)u_t = \sum_{j=1}^{\infty} \cos(A_1(t+1_{j}))u_t;$$

and let for each pair A_1 ; A_2 ;

$$S_t(A_2)C_t(A_1) = X \sin(A_2(t + 1_i j))C_j(A_1)$$
:

Then we have:

LEMMA 6:

$$S_{t}(\hat{A}_{2})S_{t}(\hat{A}_{1}) = (^{\circ}_{1}(\hat{A}_{2}; \hat{A}_{1})_{i} \pm_{1}(\hat{A}_{2}; \hat{A}_{1})) (C_{t}(\hat{A}_{2})_{i} C_{t}(\hat{A}_{1}))$$

$$i \quad ^{\circ}_{2}(\hat{A}_{2}; \hat{A}_{1}) (S_{t}(\hat{A}_{2})_{i} S_{t}(\hat{A}_{1}))$$

$$+ \pm_{2}(\hat{A}_{2}; \hat{A}_{1}) (S_{t}(\hat{A}_{2}) + S_{t}(\hat{A}_{1}));$$

$$\begin{split} S_{t}(\hat{A}_{2})C_{t}(\hat{A}_{1}) &= i \left({}^{\circ}{}_{2}(\hat{A}_{2};\hat{A}_{1}) + \pm_{2}(\hat{A}_{2};\hat{A}_{1}) \right) \left(C_{t}(\hat{A}_{2})_{i} C_{t}(\hat{A}_{1}) \right) \\ &+ i \left({}^{\circ}{}_{1}(\hat{A}_{2};\hat{A}_{1}) \left(S_{t}(\hat{A}_{2})_{i} S_{t}(\hat{A}_{1}) \right) \\ &+ i \left({}^{\circ}{}_{1}(\hat{A}_{2};\hat{A}_{1}) \left(S_{t}(\hat{A}_{2}) + S_{t}(\hat{A}_{1}) \right) ; \end{split}$$

where

$$^{\circ}_{1}(\hat{A}_{2}; \hat{A}_{1}) = \frac{1}{2} \frac{\cos(\hat{A}_{2})_{i} \cos(\hat{A}_{1})}{(\cos(\hat{A}_{2})_{i} \cos(\hat{A}_{1}))^{2} + (\sin(\hat{A}_{2})_{i} \sin(\hat{A}_{1}))^{2}};$$

$$^{\circ}_{2}(\hat{A}_{2}; \hat{A}_{1}) = \frac{1}{2} \frac{\sin(\hat{A}_{2})_{i} \sin(\hat{A}_{1})}{(\cos(\hat{A}_{2})_{i} \cos(\hat{A}_{1}))^{2} + (\sin(\hat{A}_{2})_{i} \sin(\hat{A}_{1}))^{2}};$$

$$^{\pm}_{1}(\hat{A}_{2}; \hat{A}_{1}) = \frac{1}{2} \frac{\cos(\hat{A}_{2})_{i} \cos(\hat{A}_{1})}{(\cos(\hat{A}_{2})_{i} \cos(\hat{A}_{1}))^{2} + (\sin(\hat{A}_{2}) + \sin(\hat{A}_{1}))^{2}};$$

$$^{\pm}_{2}(\hat{A}_{2}; \hat{A}_{1}) = \frac{1}{2} \frac{\sin(\hat{A}_{2})_{i} \cos(\hat{A}_{1})}{(\cos(\hat{A}_{2})_{i} \cos(\hat{A}_{1}))^{2} + (\sin(\hat{A}_{2}) + \sin(\hat{A}_{1}))^{2}};$$

The proof of Lemma 6 is pretty tedious, but involves only elementary trigonometric operations, and is therefore omitted.

Lemma 6 implies that y_t can we written as

$$y_t = X_{j=1} \circ_j S_t(A_j)u_t + X_{j=1} \pm_j C_t(A_j)u_t + d_t;$$

where the $^{\circ}_{j}$'s and $^{\pm}_{j}$'s are constants depending on the \acute{A}_{j} 's. Moreover, similar to Lemma 2 it follows that there exist orthogonal 2 £ 2 matrices Q_{1} ; ...; Q_{k} and constants \cdot_{j} such that

$$= \begin{array}{c} {}^{\circ}{}_{m}S_{t}(\acute{A}_{m})u_{t} + {\scriptstyle \pm_{m}C_{t}}(\acute{A}_{m})u_{t} \\ = \\ & \cdot {}_{m}\left(cos(\acute{A}t);sin(\acute{A}t)\right)Q_{m} \end{array} \stackrel{\textstyle \stackrel{\textstyle \bullet}{P}}{}_{t} \begin{array}{c} {\scriptstyle \stackrel{\scriptstyle \bullet}{P}}_{t} \\ {\scriptstyle \stackrel{\scriptstyle j=1}{j=1}} u_{j} sin(\acute{A}_{m}j) \end{array} \stackrel{\textstyle \P}{:}$$

Furthermore, it follows from Lemma 3 that there exist orthogonal 2 ± 2 matrices R_1 ; ...; R_k such that

Therefore, de...ning

it follows that there exist constants $!_{j}$ such that (21) carries over. Consequently,

THEOREM 3: Apart from the de...nition of the constants $!_j$; Theorem 2 holds under Assumption 3 as well.

This result also holds if we combine Assumptions 2 and 3, i.e.

ASSUMPTION 4: Let $y_t = \frac{\mathbf{P}_K}{\mathbf{h}_{\mathbf{Q}_{j:t}^{i=0}}} y_{j:t}$; where $y_{0:t}$ is the same as in Assumption 2, and for j=1;...;K, $\sum_{j=1}^{l} (1_j 2\cos(\hat{A}_{k+1_{j-j}})L + L^2) y_{j:t} = \frac{1}{j} + \sum_{j} (L)^{n}_{j:t}$; where $\sum_{j=1}^{l} (L)$ and $\sum_{j=1}^{l} (1_j 2\cos(\hat{A}_{k+1_{j-j}})L + L^2)$ are the same as in Assumption 2, and $0 < \hat{A}_1 < ... < \hat{A}_k < \frac{1}{4}$.

Thus, in this case the processes $y_{j;t}$; j=1;...;K; have common complex-conjugate unit roots. The condition in Assumption 2 that the " $_{j;t}$'s are uncorrelated across the j's is now no longer needed, because if the variance matrix of (" $_{1;t}$;...; " $_{K;t}$) $^{\emptyset}$ is §; say, we may without loss of generality replace ($y_{1;t}$;...; $y_{K;t}$) $^{\emptyset}$ by Q $^{\emptyset}$ ($y_{1;t}$;...; $y_{K;t}$) $^{\emptyset}$; where Q is the K £ K $_{\pi}$ matrix of eigenvectors of § corresponding to the K $_{\pi}$ positive eigenvalues. Thus, without loss of generality we may assume that § = I:

Under Assumption 4 there exist constants $!_{j;m}$ such that (21) becomes

$$y_{t} = \stackrel{\textstyle p_{\overline{n}}}{\overline{n}} = \underset{\substack{j=1 \ m=1 \\ i \ + O_{p}}}{\overset{\textstyle p_{-\overline{n}}}{\overline{n}}} (\cos(\hat{A}_{m}t)W_{1;j;m;n}(t=n) + \sin(\hat{A}_{m}t)W_{2;j;m;n}(t=n))$$

where jointly for i = 1; 2; j = 1; ...; K; m = 1; ...; k, the $W_{i;j;m;n}$'s converge weakly to independent standard Wiener processes $W_{i;i;m}$: Denoting

$$W_{i;m;n}(x) = \frac{P_{K}}{\sum_{j=1}^{j} !_{j;m} W_{i;j;m;n}(x)};$$

$$!_{m} = \underbrace{V}_{j=1} \underbrace{X}_{j;m};$$

$$!_{j=1}^{2} :$$

we now have that

where

THEOREM 4: Theorem 3 carries over under Assumption 4.

5 Are Business Cycles Due to Complex Unit Roots?

In conducting the test for complex unit roots, it is tempting to formulate the null hypothesis (24) by looking at the periodogram of the time series involved, and selecting the frequencies $A_{0;1}$; ...; $A_{0;k}$ corresponding to the k highest peaks. However, this is akin to pretesting, and will a ect the actual size and power of the test. The correct way of conducting the test is to formulate the null hypothesis prior to looking at the data. But all information about business cycles is based on empirical investigations [see for example Diebold and Rudebush 1999 and the references therein, so that even if we would choose $A_{0;1}$; ...; $A_{0;k}$ corresponding to the NBER business cycle dates and durations listed in Diebold and Rudebush (1999, Table 2.1, p.39), prior to looking at the periodogram, we would indirectly commit a pretesting-type of sin as well. In testing for seasonal unit roots this problem does not occur, of course, but is virtually impossible to avoid when testing for complex unit roots in the business cycle frequencies. In our empirical application we will therefore ignore this problem, and look at the periodogram ...rst, in order to determine potential complex unit root frequencies.

The time series we analyze is the monthly number of civilian unemployed for 15 weeks or more in the US, times 1000, from 1948.01 to 1999.07. This series is seasonally adjusted, but in order to be sure that there are no seasonal

unit roots left, and to eliminate a possible unit root 1 as well, we have transformed the series to annual changes. The plot of the transformed series is displayed in Figure 4.

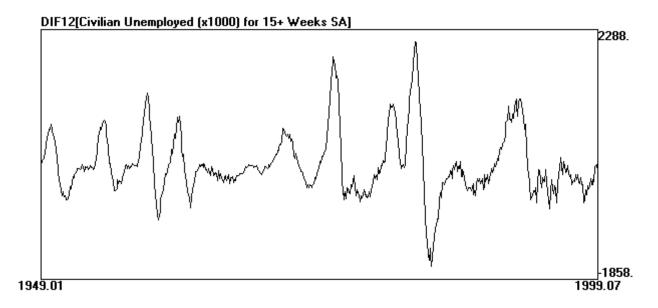


Figure 4: The data

The standardized periodogram **b**(») is displayed in Figure 5. The dashed lines are the 90% and 95% pointwise con...dence bands under the stationarity hypothesis, based on (16).

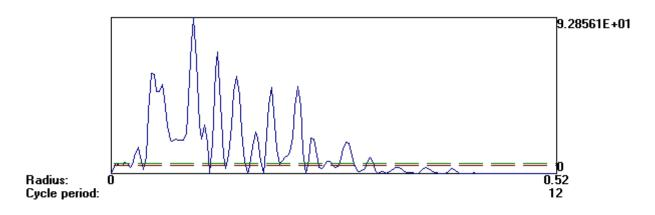


Figure 5: Standardized periodogram b(») of the data

The ...rst peak (with a little dip in the top) corresponds to a cycle duration between 104 and 133 months. The second, and highest, peak corresponds to a cycle of 65 months, and the four next highest peaks correspond to cycles of 50, 43, 33 and 28 months, respectively. These cycle durations are pretty close to the post-WW-II NBER business cycle (trough to trough) durations listed in Diebold and Rudebush (1999, Table 2.1, p.39). The longest postwar NBER cycle duration is 117 month, which corresponds to the little dip in the top of the ...rst peak.

We now test the null hypothesis that this series has 6 pairs of complex conjugate unit roots, with frequencies corresponding to cycles of 117, 65, 50, 43, 33 and 28 months:

Tabel 2: Null hypothesis and test results

```
cycle \mathbf{b}(\hat{A}_{0:i})=n
\mathbf{j} \quad \mathsf{A}_{0:i}
1 0:05370 117
                      0:07238
2 0:09666 65
                      0:13934
3 0:12566 50
                      0:10855
4 0:14612 43
                      0:08387
5 0:19040 33
                      0:06667
6 0:22440 28
                      0:04361
Test statistic = \max_{j_1, 1; ...; 6} b(A_{0;j}) = n = 0:13934
10% critical region =
                                              (0; 0:03366)
5% critical region =
                                              (0; 0:02095)
p; value 1/4
```

Clearly, the complex unit root hypothesis involved is not rejected.

If the time series is actually stationary, then given the speci…ed frequencies $A_{0;1}$; ...; $A_{0;6}$; $\max_{j=1;...;6} \mathbf{b}(A_{0;j})$ is asymptotically bounded from above by a random variable which is distributed as the maximum of 6 independent \hat{A}_2^2 variates. See (26). Dividing the corresponding critical values $\overline{c}_6(^{\circledR})$ [see (27)] by n then yields the critical values of $\max_{j=1;...;6} \mathbf{b}(\hat{A}_{0;j})$ =n under the stationarity hypothesis:

```
Table 3: Stationarity test results
```

```
Test statistic = \max_{j \in 1; ::: j \in b} (\hat{A}_{0;j}) = n = 0:13934

5% critical region = (0:01570; 1)

10% critical region = (0:01335; 1)

p j value \frac{1}{4}
```

Clearly, the stationarity hypothesis is ...rmly rejected, given the "a priori" chosen frequencies $\hat{A}_{0:i}$; j = 1; ...; 6; under the null hypothesis.

These results provide evidence that business cycles may indeed be due to complex unit roots. Whether this evidence is compelling depends on how one weighs the pretesting problem mentioned before.

REFERENCES

Billingsley, P. (1968): Convergence of Probability Measures. New York: John Wiley.

Diebolt, F. X., and G. D. Rudebusch (1999): Business Cycles: Duration, Dynamics, and Forecasting. Princeton: Princeton University Press.

Dudley, R. M. (1968): "Distances of Probability Measures and Random Variables", Annals of Mathematical Statistics, 39, 1563-1572.

Fuller, W. A. (1976): Introduction to Statistical Time Series. New York: John Wiley.

Gaenssler, P. (1983): Empirical Processes. Hayward, California: Institute of Mathematical Statistics.

Gregoir, S. (1999a): "Multivariate Time Series with Various Hidden Unit Roots, Part I: Integral Operator Algebra and Representation Theory", Econometric Theory, 15, 435-468.

Gregoir, S. (1999b): "Multivariate Time Series with Various Hidden Unit Roots, Part II: Estimation and Testing", Econometric Theory, 15, 469-518.

Gregoir, S. (1999c): "E¢cient Tests for the Presence of a Couple of Complex Conjugate Unit Roots in Real Time Series", paper presented at the European Meeting of the Econometric Society 1999, Santiago de Compostela, Spain.

Hernndorf, N. (1984): "A Functional Central Limit Theorem for Weakly Dependent Sequences of Random Variables", Annals of Probability, 12, 141-153.

Skorohod, A. V. (1956): "Limit Theory for Stochastic Processes", Theory of Probability and its Applications, 1, 261-290.

Wichura, M.J. (1970): "On the Construction of Almost Uniformly Convergent Random Variables with Given Weakly Convergent Image Laws", Annals of Mathematical Statistics, 41, 284-291.

APPENDIX

Proof of (17): First, observe that there exist functions a(*); b(*); c(*); and d(*); not depending on t, such that for t = 1; 2; ...;

$$cos(*)t) = a(*) cos(*)x)dx + b(*) sin(*)x)dx;$$

$$z^{t}_{t+1} cos(*)x)dx + d(*) sin(*)x)dx;$$

$$sin(*)t) = c(*) cos(*)x)dx + d(*) sin(*)x)dx;$$

$$t$$

Therefore, it follows from (8) that

$$\frac{P_{\overline{2}\sin(\hat{A})}}{\sqrt[3]{n}} \sum_{t=1}^{X} y_{t}$$

$$= \frac{1}{n} \sum_{t=1}^{X} \cos(\hat{A}t) W_{1;n}(t=n) + \frac{1}{n} \sum_{t=1}^{X} \sin(\hat{A}t) W_{2:n}(t=n) + O_{p}(1=p_{\overline{n}})$$

$$= a(\hat{A}) \cos(n\hat{A}:x) W_{1;n}(x) dx + b(*) \sin(n\hat{A}:x) W_{1;n}(x) dx$$

$$Z_{1}^{0} \cos(n\hat{A}:x) W_{1;n}(x) dx + d(\hat{A}) \sin(n\hat{A}:x) W_{1;n}(x) dx + O_{p}(1=p_{\overline{n}}):$$
(29)

Moreover, it is not hard to verify that

$$E[W_{1;n}(x)W_{1;n}(y)] = min(x; y) + O(1=n)$$
:

Therefore

$$\mu \mathbf{Z}_{1} \qquad \mathbf{\Pi}_{2}$$

$$E \qquad \cos(n \hat{A} x) W_{1;n}(x) dx$$

$$\mathbf{Z}_{1} \mathbf{Z}_{1}^{0}$$

$$= \qquad \cos(n \hat{A} x) \cos(n \hat{A} y) \min(x; y) dx dy + O(1=n)$$

$$= O(1=n);$$

where the last equality is an elementary calculus result. Thus,

$$Z_{1} \cos(nAx)W_{1;n}(x)dx = O_{p}(1=\overline{n})$$
:

Along the same lines it can be shown that the other terms in (29) are $O_p(1=\overline{n})$: Q.E.D.

Proof of (18): It follows from (8) that

It is easy to show that

$$\frac{1}{n} \frac{\mathbf{X}}{n} W_{1;n}(t=n)^2 = \begin{bmatrix} \mathbf{Z}_{1} \\ W_{1;n}(x)^2 dx + O_p(1=n); \\ \mathbf{Z}_{1} \\ \mathbf{X} \\ \mathbf{W}_{2;n}(t=n)^2 = \begin{bmatrix} \mathbf{Z}_{1} \\ W_{2;n}(x)^2 dx + O_p(1=n); \\ \mathbf{W}_{2;n}(x)^2 dx + O_p(1=n); \end{bmatrix}$$

hence by the continuous mapping theorem [see Billingsley (1968)],

$$\frac{1}{n} \frac{\mathbf{X}}{n} W_{1;n}(t=n)^2 + \frac{1}{n} \frac{\mathbf{X}}{n} W_{2;n}(t=n)^2) \quad \frac{\mathbf{Z}}{n} W_1(x)^2 dx + \frac{\mathbf{Z}}{n} W_2(x)^2 dx$$

Moreover, it follows similarly to (29) that

$$\frac{1}{n} \frac{\mathbf{X}}{\cos(2\hat{A}t)} W_{1;n}(t=n)^{2} \tag{30}$$

$$= a(2\hat{A}) \cos(2n\hat{A}x) W_{1;n}(x)^{2} dx$$

$$\mathbf{Z}_{1} \tag{30}$$

$$+b(2\hat{A}) \sin(2n\hat{A}x) W_{1;n}(x)^{2} dx + O_{p}(1=n);$$

$$\frac{1}{n} \sum_{t=1}^{\mathbf{X}} \sin(2\hat{A}t) W_{1;n}(t=n) W_{2;t}(t=n)$$

$$= c(2\hat{A}) \cos(2n\hat{A}x) W_{1;n}(x) W_{2;n}(x) dx$$

$$-2 \sum_{t=1}^{n} \cos(2n\hat{A}x) W_{1;n}(x) W_{2;n}(x) dx + O_{p}(1=n):$$

In analyzing the asymptotic properties of continuous functions of $W_{1;n}$ and/or $W_{2;n}$, it often su¢ces to analyze the properties of the same functions of the independent standard Wiener processes $W_1; W_2;$ because of the Skorohod (1956), Dudley (1968), and Wichura (1970) representation theorem. See also Gaenssler, P. (1983, p. 83). Loosely speaking, this representation theorem states that there exist versions $\overline{W}_n = (\overline{W}_{1;n}; \overline{W}_{2;n})^{\emptyset}$ and $\overline{W} = (\overline{W}_1; \overline{W}_2)^{\emptyset}$ of $W_n = (W_{1;n}; W_{2;n})^{\emptyset}$ and $W = (W_1; W_2)^{\emptyset};$ respectively, such that \overline{W}_n has the same distribution as $W_n; \overline{W}$ has the same distribution as W (namely a bivariate standard Wiener process), and \overline{W}_n ! \overline{W} a.s.⁶

Due to the representation theorem, the limiting distribution of

$$Z_{1} \cos(2nAx)W_{1;n}(x)^{2}dx$$

is the same as the limiting distribution of

$$\begin{array}{c} \mathbf{Z}_{1} \\ \cos(2\mathsf{n}\mathsf{A}\mathsf{x})\mathsf{W}_{1}(\mathsf{x})^{2}\mathsf{d}\mathsf{x} \\ \end{array}$$

The latter limited distribution is constant zero, because.

where ½ is the Skorohod norm on the space $D^2[0;1]$ of right-continuous mappings from [0;1] into R^2 . See Billingsley (1968).

=
$$\sum_{0}^{1} \sum_{1}^{1} \cos(2nAx) \cos(2nAy)^{i} 2 (\min(x; y))^{2} + xy^{i} dxdy$$

= $O(1=n)$:

The second equality is a standard Wiener measure calculus result, and the last equality is an easy calculus exercise. Thus by Chebishev's inequality

The same applies to the sinus case. Along the same lines it can be shown that \mathbf{Z}_{1}

$$\cos(2nAx)W_{1;n}(x)W_{2;n}(x)dx ! 0;$$
 (33)

and the same applies to the sinus case. Q.E.D.

Proof of (19): It follows from (8) that

$$\begin{split} \frac{1}{n^{\frac{1}{n}}} \frac{\textbf{X}}{\overline{n}} & y_{t} \cos(\hat{A}t) &= \underbrace{\frac{34}{2} \sin(\hat{A})}_{\overline{2} \sin(\hat{A})} \frac{1}{n} \frac{\textbf{X}}{t=1} \cos^{2}(\hat{A}t) W_{1;n}(t=n) \\ &+ \underbrace{\frac{34}{2} \sin(\hat{A})}_{\overline{2} \sin(\hat{A})} \frac{1}{n} \frac{\textbf{X}}{t=1} \cos(\hat{A}t) \sin(\hat{A}t) W_{2;n}(t=n) \\ &= \underbrace{\frac{34}{2} \frac{1}{\overline{2} \sin(\hat{A})}}_{\overline{1} \frac{1}{n}} \frac{\textbf{X}}{t=1} W_{1;n}(t=n) \\ &+ \underbrace{\frac{34}{2} \frac{1}{\overline{2} \sin(\hat{A})}}_{\overline{1} \frac{1}{n}} \frac{\textbf{X}}{t=1} \sin(2\hat{A}t) W_{1;n}(t=n) \\ &+ \underbrace{\frac{34}{2} \frac{1}{\overline{2} \sin(\hat{A})}}_{\overline{2} \frac{1}{n}} \frac{\textbf{X}}{t=1} \sin(2\hat{A}t) W_{2;n}(t=n) \\ &= \underbrace{\frac{34}{2} \frac{1}{\overline{2} \sin(\hat{A})}}_{\overline{2} \frac{1}{n}} W_{1;n}(x) dx + O_{p}(1=\underbrace{\frac{D_{p}}{n}}); \end{split}$$

The last step follows similarly to the proof of (17). Similarly,

$$\frac{1}{n} \frac{\mathbf{X}}{n} y_{t} \sin(\hat{A}t) = \frac{\frac{3}{4}}{2} \frac{\mathbf{Z}}{\sin(\hat{A})} W_{2;n}(x) dx + O_{p}(1 = \frac{p_{\overline{n}}}{n}):$$
 (34)

Part (19) of Lemma 5 follows now from the continuous mapping theorem. Q.E.D.

Proof of (20): Similarly to the proof of (19). Q.E.D.

Proof of Theorem 2: We only need to prove the parts (22) and (23), because the other results in Theorem 2 follow straightforwardly from Lemma 5 and its proof.

Denote

Then

$$\tilde{A}_{k}(\hat{A}_{j}) = \frac{!_{j}^{2} a_{j}}{P_{m=1}^{k} !_{m}^{2} b_{m}};$$
(35)

hence for j = 1; 2; ...; k;

$$||_{j}^{2}| = \frac{||_{1}^{2} a_{1} \tilde{A}_{k}(\hat{A}_{j})|}{a_{i} \tilde{A}_{k}(\hat{A}_{1})}$$
(36)

Substituting (36) in (36) yields

$$\mathbf{X}_{m=1}\tilde{A}_{k}(\hat{A}_{m})\frac{b_{m}}{a_{m}}=1;$$

hence

$$\min_{m=1;:::;k} \tilde{A}_k(\hat{A}_m) \overset{\bigstar}{\underset{m=1}{\overset{b_m}{\longrightarrow}}} \frac{b_m}{a_m} \cdot \ 1 \cdot \ \max_{m=1;:::;k} \tilde{A}_k(\hat{A}_m) \overset{\bigstar}{\underset{m=1}{\overset{b_m}{\longrightarrow}}} \frac{b_m}{a_m} :$$

Q.E.D.