




Ensuring Reproducibility in Stata

Insights from the World Bank's Reproducible Research Repository

Luis Eduardo San Martin
Junior Data Scientist

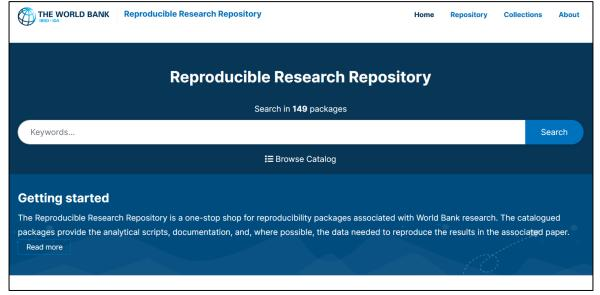


Introduction

About this session

• This is based in our work reviewing and curating 140+ Word Bank reproducibility packages and working papers





https://www.worldbank.org/en/research/brief/world-bank-policy-research-working-papers

https://reproducibility.worldbank.org

- Insights for:
 - Researchers looking to submit or publish a reproducibility package for a paper
 - Stata coders looking to make their code easier for collaboration with colleagues or future self-collaboration
 - Advocates for transparency and openness in science
 - Stata users who have ever noticed their results change using the same code and data and have no idea why

 But wait, didn't you guys cover this yesterday? Aren't all reproducibility problems in Stata detectable with your package reprun?

- Well, no ©
- Reprun confirms stability. Reproducibility issues can still happen across different computers for stable code



Stable

Produces the same outputs every run



Consistent

Tables and figures produced match exactly those from the authors

Reproducibility Verifications

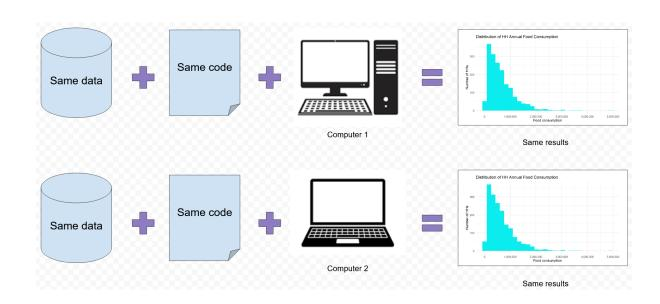
Reproducibility

"the ability [...] to duplicate the results of a prior study using the same materials and procedures as were used by the original investigator"

> Bollen et al., Social, Behavioral, and Economic Sciences Perspectives on Robust and Reliable Science (2015)

Reproducibility

"the ability [...] to duplicate the results of a prior study using the same materials and procedures as were used by the original investigator"



In our team's work:

The ability to reproduce outputs using the same code and data inputs.

(computational reproducibility)

Reproducibility verifications


- Principle of computational empathy is strongly encouraged for teams sending us their works:
 - Don't require users to do tedious things
 - Make code run as easy as possible
- 77% of works reviewed use Stata
- Only 20% are reproducible after the first try
- If not reproducible, our team reviews the code and collaborates with the authors to identify reproducibility issues

Reproducibility in Stata

Reproducibility in Stata

Four rules for reproducibility in our experience:

- Same dependencies
- Seed number
- Stata Version
- Unique sorting



But exceptions can still happen!

Same dependencies

Missing dependencies will stop code execution

```
tsset turn t
Panel variable: turn (unbalanced)
Time variable: t, 1 to 12
         Delta: 1 unit
 * [TEST] Non-missing alphas
          gen double turn2 = turn
          reghdfe turn2, a(TURN=turn) keepsing v(-1)
command reghdfe is unrecognized
r(199);
end of do-file
r(199);
```

Same dependencies

Missing dependencies will stop code execution

 Different versions of dependencies can use different options or produce different results

Recommended: <u>Save your environment: The (often)</u> overlooked problem of research reproducibility in <u>economics</u>

```
. which pdslasso
c:\ado\plus\p\pdslasso.ado
*! pdslasso 1.0.03 04sept2018
*! pdslasso package 1.1 15jan2019
*! authors aa/cbh/ms

. pdslasso logpgp95 avexpr (lat_abst temp* humid*), kernel()
option kernel() not allowed
r(198);
```

```
. which pdslasso
c:\ado\plus\p\pdslasso.ado
*! pdslasso 1.0.03 04sept2018
*! pdslasso package 1.3 29july2020
*! authors aa/cbh/ms

. pdslasso logpgp95 avexpr (lat_abst temp* humid*), kernel()
1. (PDS/CHS) Selecting HD controls for dep var logpgp95...
Selected: lat_abst temp2 humid3
2. (PDS/CHS) Selecting HD controls for exog regressor avexpr...
Selected:
```

Same dependencies

Missing dependencies will stop code execution

• Different versions of dependencies can use different options or produce different results

- Solution:
 - use an ado folder for each paper or project
 - Use repado

```
. which pdslasso
c:\ado\plus\p\pdslasso.ado
*! pdslasso 1.0.03 04sept2018
*! pdslasso package 1.1 15jan2019
*! authors aa/cbh/ms

. pdslasso logpgp95 avexpr (lat_abst temp* humid*), kernel()
option kernel() not allowed
r(198);
```

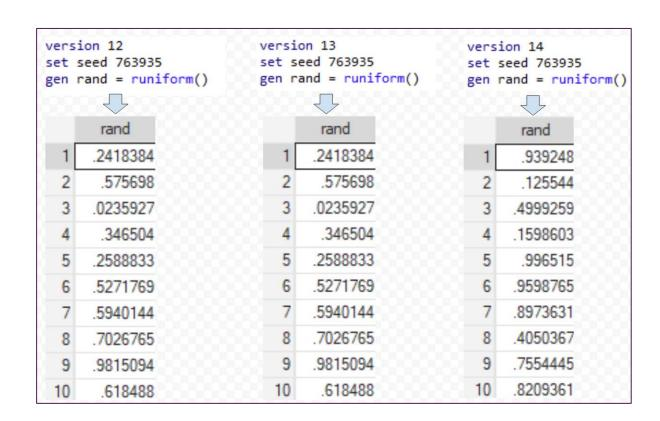
```
. which pdslasso
c:\ado\plus\p\pdslasso.ado
*! pdslasso 1.0.03 04sept2018
*! pdslasso package 1.3 29july2020
*! authors aa/cbh/ms

. pdslasso logpgp95 avexpr (lat_abst temp* humid*), kernel()
1. (PDS/CHS) Selecting HD controls for dep var logpgp95...
Selected: lat_abst temp2 humid3
2. (PDS/CHS) Selecting HD controls for exog regressor avexpr...
Selected:
```

Random Seed Number and Versioning

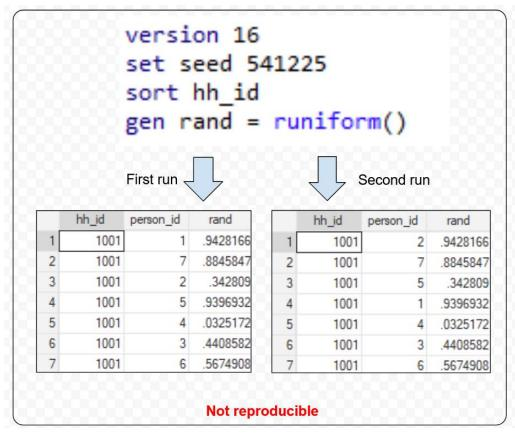
 The generation of random numbers occasionally changes between versions

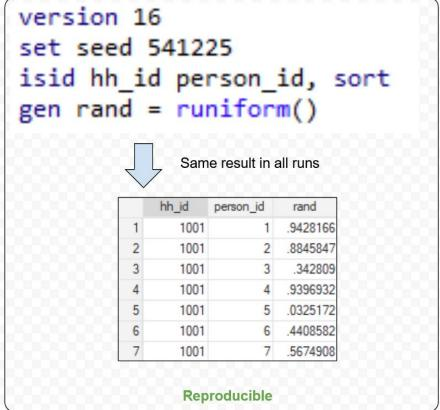
- Setting the Stata version using version ensures that the same random numbers are generated
- Importantly, this will ensure your code remains reproducible even if the generation of random numbers changes in a future version of Stata



Non-unique sorts

- By default, Stata handles ties in sorts randomly
- If not handled correctly, this can be a problem for reproducibility





Non-unique sorts

How to handle this?

1.Avoid using sort but use instead isid [varlist], sort

2.Be aware of "implicit sorts" Stata applies when using other commands

Some implicit sorts

Command	Issue	Solution
merge 1:m	Stata will sort observations by the key variable, but randomly within it	Add a unique sort after the merge
<pre>bysort [varlist]: gen bysort [varlist]: egen</pre>	<pre>If [varlist] doesn't produce a unique sorting, results of gen might not be reproducible if they depend on the observations' positions. For example: bysort hh_id: gen sample = 1 if _n == 1</pre>	- Do not sort with <u>bysort</u> - Sort first and then use <u>by</u> separately: isid [var1 var2], sort by var1: gen
uplicates drop [varlist], force	Stata will select randomly which observations to drop after sorting by [varlist]. If it doesn't produce a unique sorting, it might not be reproducible	Think of why you have duplicates in [varlist] and choose a criteria for dropping them based on your assessment. Some examples: - Which obs was collected first - Which obs has less missings across all variables

Important: Avoid using set sortseed

- Experienced Stata programmers might have heard of <u>set</u> sortseed
- It allows to set a seed number for to set the random state for ties in sorts
- This is similar to how <u>set seed</u> sets a random state for random numbers generation
- However, we recommend never using it, as it is only a partial solution: set sortseed only gives reproducible results within the same Stata edition (SE, MP).

Important: Avoid using set sortseed

 See discussion in <u>Setting version</u>, <u>seed</u>, <u>and sortseed not sufficient</u> for reproducibility?



Important: Avoid using set sortseed

Also check <u>Sorting with Ties</u> in Stata's longer documentation for <u>sort</u>

sort - Sort data 9 That cannot be said of The ordering after this sort will depend on the order before the sort command. So if we sort on another variable between our two stable sorts, the ordering after those two stable sorts will be different. One final note. If you ran the commands in this entry, you may have obtained different results from those printed here for the first several summarize commands and a different ordering from the first list command. That is yet another reminder not to perform order-dependent analyses when your current sort order is not unique. You got different results because the jumbler that sort preapplies started from a different point than it did when we ran the commands for this manual entry. Unless you start Stata immediately before running a sort with tied values or you set the state of the jumbler, you will rarely get the same ordering for tied keys. If you want to get the ordering we got in this entry, you should use Stata/SE and type set sortrngstate 12345 That's what we do so that this entry does not change every time we re-create the manuals. See [P] set sortrngstate. This is such an esoteric command that we warn you against using it. Regardless, unless your goal is to write a manual entry that describes how to deal with tied values in sorts, do not use set sortragstate to create reproducible sorts. Think about your problem and sort on variables that create the unique ordering you need. Or decide you want a stable sort of the ties based on the current ordering. Or use the method described above that creates a good random number to randomly order the tied values. References Royston, P. 2001. Sort a list of items. Stata Journal 1: 105-106. Schumm, L. P. 2006. Stata tip 28: Precise control of dataset sort order. Stata Journal 6: 144-146 Also see [D] describe - Describe data in memory or in a file [D] gsort - Ascending and descending sort [U] 11 Language syntax Stata, Stata Press, and Mata are registered trademarks of StataCorp LLC. Stata and Stata Press are registered trademarks with the World Intellectual Property Organization of the United Nations. StataNow and NetCourseNow are trademarks of StataCorp LLC. Other brand and product names are registered trademarks or trademarks of their respective companies. Copyright © 1985-2023 StataCorp LLC, College Station, TX, For suggested citations, see the FAQ on citing Stata documentation.

"[set sortrngstate] is such an esoteric command that we warn you against using it. Regardless, unless your goal is to write a manual entry that describes how to deal with tied values in sorts, do not use set sortrngstate to create reproducible sorts. Think about your problem and sort on variables that create the unique ordering you need."

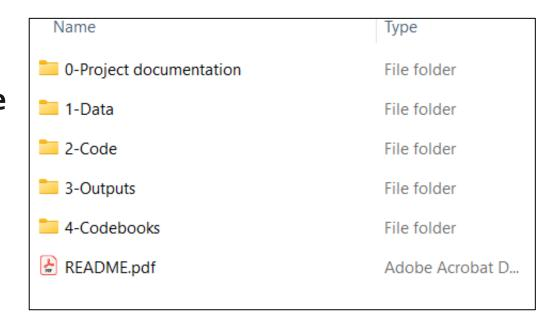
(emphasis added for this presentation)

Beyond Code Execution

Make it easy for replicators!

Remember computational empathy?

- This means:
 - Self-contained reproducibility package
 - Main do-file with all settings
 - One-button reproducibility
 - Clear code
 - Documentation



Make it easy for replicators!

Remember computational empathy?

- This means:
 - Self-contained reproducibility package
 - Main do-file with all settings
 - One-button reproducibility
 - Clear code
 - Documentation

```
World Bank B-Ready Aggregation and Scoring
                            Nicole Yue Wu (vwu19@worldbank.org)
                            June 17, 2024
      ***********************
         *Globals
                    display %tdCCYYNNDD date(c(current_date), "DMY")
         clear all
18
         set more off
         set varabbrev or
     // if you're a new user, copy this section and add your details here
         gl projectfolder "." // Enter your file path to project folder
     // overall folder for reproducibility package folder
                                "${projectfolder}"
         gl master
                                "${master}/1-Data"
         gl dataset
         gl dofile
                                "${master}/2-Code"
         gl output
                                "${master}/3-Outputs'
35
         do "${dofile}/01_unzip.do"
         do "${dofile}/02 reshape.do'
         do "${dofile}/03_cleaning.do"
         do "${dofile}/04 deidentify.do
         do "${dofile}/05 aggregate.do'
```

Code readability

"Programs must be written for people to read, and only incidentally for machines to execute."

—Abelson, Susman and Susman, <u>Structure and</u> <u>Interpretation of Computer Programs</u> (1985)

Code readability

- Code linked to a paper should allow readers to understand the paper's logic, assumptions, and check its correctness
- You can do a lot with simple measures:
 - Horizontal and vertical spaces
 - Code comments
 - Section headers
- Use the <u>Stata linter</u> to improve your code

```
gen NoPlotDataBL=0
replace NoPlotDataBL=1 if c_plots_total_area>=.
gen NoHarvValueDataBL=0
replace NoHarvValueDataBL=1 if c_harv_value>=.
rename c_gross_yield c1_gross_yield
rename c_net_yield c1_net_yield
rename c_harv_value c1_harv_value
rename c_total_earnings c1_total_earnings
rename c_input_spec c2_inp_total_spending
tempfile BL_append
save `BL_append'
```

```
*******
*** Data wrangling ***
* Marking obs to plot
       NoPlotDataBL = 0
                                  if c plots total area> =
replace NoPlotDataBL = 1
       NoHarvValueDataBL = 0
                                  if c_harv_value >= .
replace NoHarvValueDataBL = 1
* Renaming baseline vars
rename c gross yield
                                  c1 gross yield
                                  c1 net yield
rename c net yield
rename c harv value
                                  c1 harv value
                                  c1 total earnings
rename c total earnings
                                  c2_inp_total_spending
rename c input spec
   Saving temporary dataset ***
tempfile BL append
        `BL append'
```

Documentation

- Include a README file with the following:
 - Data provenance information
 - Code outputs paper exhibits linkage (exm: scatterplot.png → Figure 3 in the paper)
 - System information for the generation of exhibits of the paper (OS, processor, RAM, Stata version and edition)

README for the Reproducibility Package for "Women's Labor Force Participation in Nepal: An Exploration of The Role of Social Norms"

Overview

This reproducibility package contains the necessary files for reproducing the analysis in "Alaref, Jumana Jamal Subhi; Patil, Aishwarya Shivaji; Rahman, Tasmia; Munoz Boudet, Ana Maria. Women's Labor Force Participation in Nepal: An Exploration of The Role of Social Norms (English). Policy Research working paper WPS 10810; Washington, D.C.: World Bank Group."

Memory and Runtime Requirements: The Stata analysis code requires approximately 4 minutes to execute completely. The paper exhibits were produced on a computer with the following specifications:

OS: Windows 11 Pro (version 23H2) 64-bit

- Processor: 11th Gen Intel(R) Core(TM) i5-1145G7 @ 2.60GHz 1.50 GHz

• RAM: 16 GB

• Stata version: Stata 18 MP

Tables and Figures

Table/ Figure	.dofile	Line Number	Output file
			•
Table 2	03amainbody.do	56	table 2.xls
Table 3	$03a_mainbody.do$	241	table 3.xls
Table 4	03a_mainbody.do	261	table4.xls
Table 5	03a_mainbody.do	281	table 5.xls
Table 6	03a_mainbody.do	321	table 6.xls
Table 7	03a_mainbody.do	351	table7.xls
Table 8	03a mainbody.do	358	table8.xls

Thank you! Isanmartin@worldbank.org



